EXPERIENCE REPORT OF SURFACE QUALITY MANAGEMENT IN PICKLE LINES: IMPROVEMENT POTENTIAL OF PRODUCTIVITY AND QUALITY¹

Martin Karlowitsch² Hans-Gerhard Peintinger³ Rod Simpson⁴

Summary

In today's sellers market, one usually expects capacity to dominate quality, because nearly the complete produced steel can be sold. However, capacity and quality are not as conflicting as it might appear on the first glance: This paper shall examine how upstream quality measures at the pickling line can help increasing both quality and capacity for downstream processes. Describing a strip steel imperfection through both a quality and a capacity perspective requires parameters (features) to describe the defect characteristics such as size and shape. More features deliver better results. Therefore, Parsytec developed more than 800 features. This has caused a quantum leap in recognition accuracy and has finally made classification feasible. Software tools are needed to create classifiers effectively. The job is obvious: selecting the right features to distinguish the defects, which have been included into a process optimization-oriented defect catalog. The results of this new software approach will be discussed with field studies from leading US steel producers like USS POSCO: applying this classification technology at the pickling enabled USS POSCO to decrease the tandem breaks at the subsequent tandem line by more than 50% - leading to improved capacity and throughput by simultaneously higher quality.

Key-words: Surface inspection, surface quality

Paper submitted to XXXVI Steelmaking Seminar International – ABM, 16-18 May, Vitòria ² Head of Marketing Communications, Parsytec AG

³Vice President, Parsytec AG

⁴ Division Manager - Technology and Automation, USS-POSCO Industries

STEEL MAKERS' CHALLENGE: TAKING DECISIONS AS EARLY AS POSSIBLE IN THE PRODUCTION CHAIN

It is undoubted that today's steel market can be characterized as a seller's market: Industry analysts report a continuously increasing worldwide steel demand as well as global inventories to be far below the average. This lets them expect no downturn in the apparent consumption cycle in the near future, while, at the same time, they also notice only a flat growth of the global supply. In such a market environment, usually capacity dominates quality, because nearly the complete produced steel can be sold.

However, capacity and quality are not as conflicting as it might appear on the first glance: When thinking of quality, one usually focuses on the question how intermediate products approach final customer specification throughout several production steps. In this process, quality characteristics are transformed following precise process instructions of its order specific routing. The quality corridor – i.e. the bandwidth of the tolerable quality according to customer specification – becomes tighter from production step to production step: With production moving downstream, the commercial value of the intermediate material grows, and the degree of freedom for re-routing decreases. But at the same time, upstream opportunity costs due to delayed identification of missed quality characteristics increase. Consequently, if current surface quality does not meet the target characteristics in any stage of the value chain, decision processes must be triggered. Such decisions are mainly based on guality data, among which surface guality data turned to play a central role due to surface quality representing a key value driver in steel production. In this regard, Parsytec's leading surface inspection systems already today support the discussed decision universe.

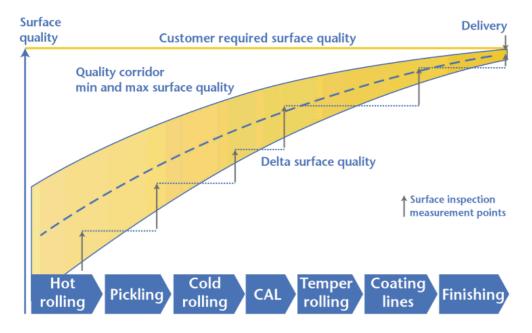


Figure 1. Optimizing capacity and yield means taking decisions as early as possible

But when it comes to capacity optimization considerations, more than pure surface inspection systems are needed: The customer-specific quality corridor must get enriched by a capacity-centered quality view. As the value per produced ton increases while processing the intermediate coils through the production chain, downstream bottlenecks have a high leverage on the yield. Controlling quality in the upstream processes with respect to the requirements of the subsequent process steps can enable steel producers to release downstream capacity bottlenecks.

This in turn requires a cross-line view of the quality corridor. One example may illustrate this: A Parsytec surface inspection system at the hot rolling mill reliably indicates the scale pit density. Assessing these quality data through the customeroriented quality view may lead to the conclusion, that the produced material is not harmful with respect to customer requirements. Consequently, no action is triggered. However, looking at the same data with respect to the capacity of the subsequent pickling line may reveal the information, that the respective coil can get processed with a higher pickling speed. This in turn would immediately lead to better capacity utilization and increased output – while simultaneously securing high delivery quality through the customer-oriented quality view.

THE TECHNOLOGICAL SOLUTION: CLASSIFICATION TECHNOLOGY AS CORE OF A SURFACE INSPECTION SYSTEM

Such process optimizations can only be achieved, if the applied surface inspection system does not simply "deliver defect images". These images should get described through both a quality and a capacity perspective so that they deliver the appropriate information for downstream quality measures.

Parsytec AG for the first time ever has implemented this process in software for surface inspection: Describing an imperfection turns out to be the real challenge. It requires parameters (features) to delineate the defect characteristics such as size and shape. More features deliver a more precise description, consequently a better result, and as such a better basis for targeted productivity decisions and actions.

Based on its experience from over 150 worldwide installations in the metals industry, Parsytec utilizes more than 800 features. To handle these sophisticated analysis options, Parsytec has developed a set of software procedures, which take care that the best fitting set of analysis features is applied for the individually created defect classes. The best fitting set of features always follows the individual online-defect catalog of the specific production line like hot mill, pickling, cold rolling, coating or tinning. Each detected surface characteristic is then compared with the 800-featuresset in this defect catalog. The analysis shows which specific set of features at this production line separates for example harmful and harmless defects for the subsequent production line. A specific defect label following the steel makers' terminology is derived (cf. Figure 2).

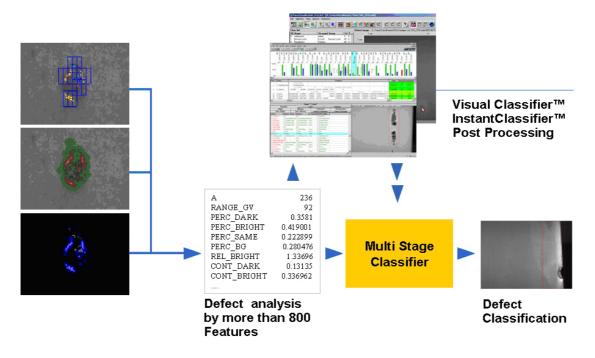


Figure 2. Classification technology

CASE STUDY: SURFACE DEFECT CLASSIFICATION TO PREVENT STRIP BREAKS AT USS-POSCO

At Pittsburg, USS-POSCO operates a coupled pickling-tandem line processing 1.7 million short tons per year – of which 60% are sheet and 40% are tin. However, scrabs, edge cracks, inclusions and other pickling-related defects led to regular strip breaks at the subsequent tandem line. In 2002 and 2003, USS-POSCO had to face such strip breaks at its tandem line in average 25 times per month. The result were machine down times, roll shop costs and material loss. With such regular line still stands, capacity was not fully exploited and timely delivery was endangered. Consequently, for USS-POSCO it was essential to locate defects as early as possible to enable an in-time intervention.

Thus, USS-POSCO decided for a Parsytec surface inspection solution and jointly agreed the following objective: reduce tin product material strip breaks by 75%, which means from 25 strip breaks to 5 strip breaks per month in average. In order to achieve this challenging target, USS-POSCO started with the pre-configured pickling defect catalog already included in the standard Parsytec solution. This defect catalog was developed on the basis of Parsytec's broad experience from pickling inspection system installations. It contains the typical pickling-related defects and as such allows a jumpstart into a surface inspection project:

USS-POSCO placed the order for the Parsytec solution on July 27, 2003. The equipment was delivered on October 10, 2003. Commissioning started at November 3, 2003 and final acceptance was awarded at November 24, 2003. Already at this time – 8 weeks after delivery – USS-POSCO was able to prevent the first strip breaks at the subsequent tandem line. The next step was training the Parsytec classifier to the USS-POSCO-typical and -critical pickling line defects by putting emphasis on all types of edge defects. With defining defects, that were not in the initial catalog (like

ship or rail abrasions stemming from receiving the hot band via ship and train), USS-POSCO delivered special tandem warning classifications and enabled the classifier to concentrate on the harmful defects.

This enabled a complete workflow between the pickling and tandem line – leading to surface quality-based upstream capacity optimizations. This workflow is shown in Figure 3:

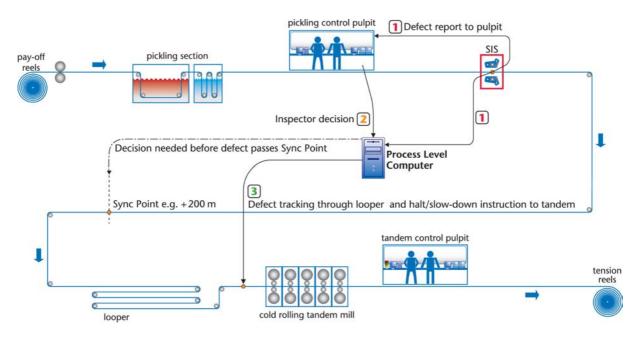


Figure 3. Surface quality-based workflow between pickling and tandem line

The surface inspection system is located after the pickling section. In case of critical defects, the defect is both directly reported to the pickling control pulpit (1) and sent to the process level computer (1). Based on the decision of the pickle line operator, the according command is then transferred also to the process level computer (2). If an action is required at the tandem mill, the process level computer autonomously generated the required machine control commands considering the status of intermediate sections including the looper (3). These commands can trigger actions like coil repairing, reducing roll pressure, tandem slow down, etc. Of course, timing is a serious issue: Both the defect reporting from the surface inspection system and the decision by the pickle line operators must be finished before the critical defect passes a defined synchronization point.

With this innovative approach, USS-POSCO managed a 55% reduction in tin material strip breaks in 5 months, and a 90% reduction in only 9 months time (cf. Figure 4)

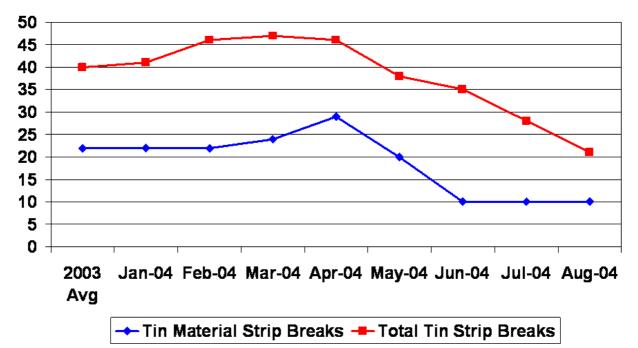


Figure 4. Achieved tin material strip breaks reduction

CONCLUSION

The general economic conditions, stronger competition, and increasing customer demands force steel producers to simultaneously optimize quality and capacity. For both kinds of initiatives, classification-based surface quality information have proven as significant value creation catalyst. But such kind of quality data required to cope with today's challenges can no longer be delivered from traditional surface inspection systems. They need innovative classification technology and algorithms to become an efficient productivity weapon. With classification technology, steel producers can treat surface defects in a way they are used to - thus being enabled to take fast decisions. If defects are assessed through the "eyes" of the subsequent production step, relevant downstream process optimizations become feasible.

Appendix - Harmful defects at USS-POSCO

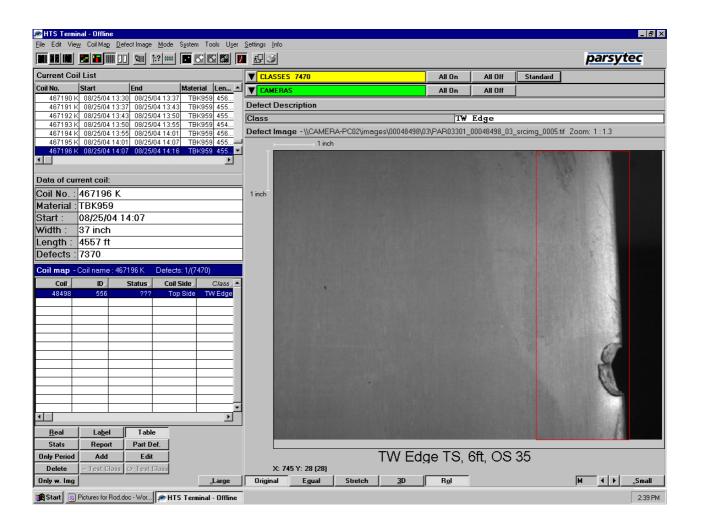


Figure 5. Edge damage

🌸 Parsy	Classificati	on V 4.2.0.11	- [MSoS]														_ 🗗 ×
<u>D</u> ata S	election Vie	<u>w</u> <u>C</u> lassification															
	₽ • • • •	9. F4 T F5			2	i)								H	18 4.2 pa	rsytec
Class lis	:t				Defect i	mage ·Coille	d.: 46248, Def	ID: 1892 Zoor	n: 1:1.3								
ID Nan		Sh.name		TNR 🔺		1 cm						\land					>>>>>> B
	Classified	NC		3 0 0 232	Ш т	No. CONTRA	120462360	10.00000000	CONTRACTOR OF	PERCENT.	Contractory of	200.010			1000	COLORADO D	000000000000000000000000000000000000000
1 Smal 10 Hole			Pseudo 3 Hole 71	0 0 3		10000								1			
11 R_H		R_Hole	01010	0 0 0	1 cm								1		57 mil		
15 Edge			dge Defect 87	53 0 34	01.0	BRRAD			1		- ANS		21.00	1.00			
	dge Crack	NoEcrack	43	0 0 43	OLD						1 - H	14	1300				CONTRACTOR OF
20 Edge 25 Pincl	Damage		dge Defect 938 old 1	5 398 0 537 0 0 1								1		5.566			
25 Pinci 26 Pinci	n iree			24 0 1						Carlan.	10	11 -	Carl I	1.12	1965		Contraction of the
27 Fold				3 134 0 59		10000000					-	Cart -	1	14 24	1995 July		T ALL AL
28 Pincl	n Tree small		Fold 0	0 0 0		Contraction in			1	5	941 A	1		IT B	122 703		CALL COL
29 Pincl			old 1	0 0 1	× _			1818 A	5. M.	1000	1-		HAR	Ci lan	1000		17-25-11
30 Rolle	din	Scab S	Scab 346	5 53 0 293 🗸	\boxtimes	1-1-1-1-1-1-1			1 3	2.00	A STATE	14 3 April			1916		1. 1. 26
Classific				Þ	× _			AND MAR	1	1 State	and the second				0701.00		Television
Classific			Ourselle.		\otimes			and the		de.	1.000						10002-008
	ct class		Grade	Disable		0		110	the second	1.11	The						
	Pinch	-	undefir				M. S.F.	1.	1 pe	and the second	- The second				TELL AT		
	write wit	h:		Reserve		N JA	128/13		1	They !							23 J-10 -
26	Pinch		▼ -1	Training		10 Contraction	194	2000		1			1.7 2.				S SEA
Cons	sistency :		_			1000	1	P. Det	The local	Sile !!			1				-10.000-1
0								18							1986		S. S. S. S.
	List - Multi	Defects: 24/24	1/12987			- John	372 14	the part		and the second							and the state
Status		Class. as		FIRSTLABE	× _	13364	P Mall	1000							Star Mars		The states
Training	26 - Pinch	192 · TW Fold	0.754603	26 - Pinch	1× _		100								to be and the		THE REAL
Training	26 - Pinch	0 - NC	0.553046	26 - Pinch	× _		1000								11 and		and the second second
Training	26 - Pinch	192 · TW Fold	0.878157	26 - Pinch	18	anti	A. Martin	Contraction Procession							Same and		A DE LA COMPANY
Training	26 - Pinch	192 · TW Fold	0.752555	26 - Pinch 26 - Pinch	\otimes			a state of the sta		1. (C. 1.)							Dig the second
Training Training	26 - Pinch 26 - Pinch	192 - TW Fold 192 - TW Fold	0.57248 0.935749	26 - Pinch 26 - Pinch	1× _	A THE REAL											
Training	26 - Pinch	192 · TW Fold	0.937965	26 - Pinch	\mathbb{N}_{-}												
Training	26 - Pinch	192 · TW Fold	0.872984	26 - Pinch	× _	200											
Training	26 - Pinch	192 · TW Fold	0.753195	26 - Pinch	\mathbb{N}_{-}	1000											
Training	26 - Pinch 26 - Pinch	0 - NC 192 - TW Fold	0.502093 0.801377	26 - Pinch 26 - Pinch	N _												
Training Training	26 - Pinch 26 - Pinch	125 OPickle	0.858914	125 - Pinch	\mathbb{N}_{-}												
Training	26 - Pinch	126 - PiResStr	0.860234	126 - PiResStr	N _	_											
Training	26 - Pinch	126 - PiResStr	0.746942	126 · PiResStr	<u> </u>												
Training	26 - Pinch	0 - NC	0.342409	126 - PiResStr	NEW												
Training	26 - Pinch	126 - PiResStr	0.644397	126 · PiResStr	NEW												
Training Training	26 - Pinch 26 - Pinch	126 - PiResStr 126 - PiResStr	0.932972 0.698876	126 - PiResStr 126 - PiResStr													
Training		126 - PiResStr	0.93252	126 · PiResStr 💌													
▲								. .		00	1 6			. ·			
						g	Egl	Str		<u>3</u> D	<u>S</u> ei	g	<u> </u>	<u>R</u> oi	<u>M</u> i	ax	Smaller
🚮 Star	e 🛛 🕐 Parsv	Classification	V 🎆 ParsyCla	assification Logging	Docu	ment - WordPa	ad be									[🖳 2:29 PM
	Class																

Figure 6. Hot mill pinch

		ion V 4.2.0.11						_ B ×
								HTS 42 parsyted
	-F3	⁹⁰ F4	F6 F	n ###				mosz pur sy tet
Class list					Defec	timage -Coilld.:1490, Def.ID:182 Zoom: 1:1.3		
ID Name		Sh.name		Co T N R		1 cm	A >>>>>>>>>>>>>>>>>>>>>>>>>>>>>>>>>>>>	>>>>>>>>>>>>>>>>>>>>>>>>>>>>>>>>>>>>>>
0 Not Class	sified	NC		233 0 0 232		THE REPORT OF A DESCRIPTION OF A DESCRIP	NAMES OF TAXABLE PARTY OF TAXABLE PARTY.	NAMES OF TAXABLE PARTY.
1 Small				3003				
10 Hole				71 51 0 20	1 cm			
11 R_Hole		R_Hole		00000 8753034		Se all the state of the second s		
15 Edge Cra 16 No Edge		Ecrack NoEcrack		87 53 0 34 43 0 0 43	OLD			
20 Edge Da				43 0 0 43 935 398 0 537				
25 Pinch Tre				1 0 0 1				
26 Pinch				25 24 0 1				
27 Fold		Fold		193 134 0 59		and the second		
28 Pinch Tre		P.Tr.Sm	Fold	0 0 0 0				
29 Pinch Ma				1001	$=$ \otimes $_{-}$	and the second		
30 Rolled In	1	Scab	Scab 💠	346 53 0 293		CONTRACTOR AND A DECIMAL OF		
•						A REAL PROPERTY AND A REAL	and the second	
Classificati	ion					and the second sec	and the second	
Defect	class		Grade		- ×			
27 - Fo	ld		undef	iii Disable		All State of The State		
Overwr		·h ·		Reserve	1 ×_	·····································		
				Treserve		Carlotte of the second state		
	Fold		▼ -1	Training	$\mathbb{F} \boxtimes_{-}$			
Consist	tency :							
0								
		D () (0)	H 0 4 H 0007				States of the second second second second	
Defect List		Defects: 134/				AUSTRALIA AND A		
Status C Training 2	7 - Fold	Class.as	0.626798	27 - Fold				
	7 - Fold	192 · TW Fold	0.765126	27 - Fold		and the second s	and the second s	
	7 - Fold	192 · TW Fold	0.514008	27 - Fold	··· [] [] [] [] [] [] [] [] [] [] [] [] []			
	7 - Fold	192 · TW Fold	0.820089	27 · Fold		D State of a subfigure and state of a subscription of a subscri		
	7 - Fold	0 - NC	0.47283	27 - Fold		The second s		
	7 - Fold	192 · TW Fold	0.680412	27 · Fold		A set and the design of a long south of the set of the	and the state of the	
	7 - Fold	192 - TW Fold	0.555277	27 - Fold		And have all the second of the second s		
	7 - Fold	192 · TW Fold	0.560317	27 - Fold				
	7 - Fold	0 - NC	0.525966	27 - Fold				
	7 - Fold	0 - NC	0.570529	27 - Fold				
	7 - Fold	192 · TW Fold	0.711262	27 - Fold				
	7 - Fold 7 - Fold	0 - NC 192 - TW Fold	0.371544 0.652875	27 - Fold 27 - Fold				
	7 - Fold 7 - Fold	192 · TW Fold	0.652875	27 - Fold 27 - Fold				
		192 · TW Fold	0.847433	27 - Fold				
		192 · TW Fold	0.588992	27 - Fold	NEW			
	7 - Fold	192 · TW Fold		27 - Fold				
		0 - NC	0.352049	27 - Fold				
Training 27	7 - Fold	0 - NC	0.327407	27 - Fold	•			
4						Bra Eal Str 2D	Sea Pei	May Smaller
						<u>D</u> rg Egl S <u>t</u> r <u>3</u> D	<u>S</u> eg <u>R</u> oi	<u>M</u> ax Smaller
🛃 Start 🚺	🔊 Parsi	Classification	V 🗱 Parsu	Classification Logg	ina 📔 🗒 Do	cument - WordPad		🖳 2:26 PM
	. itisi	,	aloj	Log				1400 E.201 M

Figure 7. Fold

-	F3 @		R R		N 😼 🎽	HTS 4.2 parsyte
lass li:					Defect image - Coil Id.: 32667, Def.ID: 63 Zoom: 1 : 1.3	
D N			Sh.name	Group 🔺		A >>>>>>>>>>>>>>>>>>>>>>>>>>>>>>>>>>>>
	indem Protection H	lole	TW Hole	Tandem Protec		• /////////////////////////////////////
	ndem Protection E		TW EdgeD	Tandem Protec		
	ndem Protection F		TW Fold	Tandem Protec	1 cm	
3 T.	ndem Protection F	Rolled In	TW Scab	Tandem Protec		
94 T	ndem Protection 9	Shell	TW Lam	Tandem Protec		
	ndem Protection E	dge Crack	TW ECrak	Tandem Protec	OLD	
	ndem Protection A	\brasion	TW Abras	Tandem Protec		
	her		Other			
	il Mark		TailMark	Mechanical De		
	rasion		Abrasion	Mechanical De		
	ecording		Rec	System		
23 SI	atistic		Stat	System		
-		1	1			
				Þ		
	ation					
Defe	ct class		Grade			
202	- Abrasion		undefir	Disable		
	write with :		1	Reserve		
202	Abrasion	•	-1			
202		•	-1			
202 Cons	Abrasion		-1			
202 Cons	Abrasion					
202 Cons 0 efect	Abrasion istency :	efects: 115/115/1	2987			
202 Cons 0 efect	Abrasion istency : ist Multi De Class	efects: 115/115/1	2987 SURENES			
202 Cons 0 efect atus	Abrasion istency : ist - Multi De Class 202 - Abrasion	efects: 115/115/1 Class.as 116 - NoEcrack	2987 SURENES 0.514124	Training		
202 Cons fect atus sining sining	Abrasion istency : ist - Multi De Class 202 - Abrasion 202 - Abrasion	efects: 115/115/1 Class.as 16 - NoEcrack 0 - NC	2987 SURENES 0.514124 0.418204	Training SS FIRSTL 73 · Scak 100 · Grir		
202 Cons fect atus aining aining	Abrasion istency : ist - Multi De Class 202 - Abrasion 202 - Abrasion 202 - Abrasion	efects: 115/115/1 Class.as 16 - NoE crack 0 - NC 100 - Grind	2987 SURENES 0.514124 0.418204 0.71248	Training \$\$ FIRSTL • 73 · Scak 100 · Grir 100 · Grir		
202 Cons fect atus aining aining aining aining	Abrasion istency : ist - Multi De Class 202 - Abrasion 202 - Abrasion 202 - Abrasion 202 - Abrasion	efects: 115/115/1 Class.as 16 · NoEcrack 0 · NC 100 · Grind 0 · NC	2987 SURENES 0.514124 0.418204 0.71248 0.343844	Training ▲ SS FIRSTL ▲ 73 · Scak 100 · Grir 100 · Grir 100 · Grir		
202 Cons fect atus ining ining ining ining	Abrasion istency : ist - Multi Dr Class 202 - Abrasion 202 - Abrasion 202 - Abrasion 202 - Abrasion 202 - Abrasion	efects: 115/115/1 Class.as 16 - NoE crack 0 - NC 100 - Grind 0 - NC 121 - CoilbrSc	2987 SURENES 0.514124 0.71248 0.71248 0.343844 0.587515	Training		
202 Cons ofect atus aining aining aining aining aining aining aining	Abrasion istency : ist - Multi De Class 202 - Abrasion 202 - Abrasion 202 - Abrasion 202 - Abrasion 202 - Abrasion	efects: 115/115/1 Class.as 16 · NoE crack 0 · NC 100 · Grind 0 · NC 121 · CoilbrSc 0 · NC	2987 0.514124 0.418204 0.71248 0.343844 0.587515 0.585597	Training ▲		
202 Cons D efect tatus aining aining aining aining aining aining aining aining	Abrasion istency : ist - Multi Du Class 202 - Abrasion 202 - Abrasion 202 - Abrasion 202 - Abrasion 202 - Abrasion 202 - Abrasion	efects: 115/115/1 Class.as 16 - NoE crack 0 - NC 100 - Grind 0 - NC 121 - CoilbrSc	2987 SURENES 0.514124 0.418204 0.71248 0.343844 0.587515 0.5855597 0.385403	Training ▲ 73 · Scale 73 · Scale 100 · Giri 100 · Giri 121 · Coil 125 · OPI 126 · PR		
202 Cons D afect tatus aining aining aining aining aining aining aining aining aining	Abrasion istency : ist - Multi De Class 202 - Abrasion 202 - Abrasion 202 - Abrasion 202 - Abrasion 202 - Abrasion	efects: 115/115/1 Class.as 16 - NoEcrack 0 - NC 100 - Grind 0 - NC 121 - CoilbrSc 0 - NC 0 - NC	2987 0.514124 0.418204 0.71248 0.343844 0.587515 0.585597 0.385403 0.395797	Training ▲		
202 Cons Cons Cons Cons Cons Cons Cons Cons	Abrasion Istency : ist - Multi Dr Class 202 - Abrasion 202 - Abrasion 202 - Abrasion 202 - Abrasion 202 - Abrasion 202 - Abrasion 202 - Abrasion	efects: 115/115/1 Class.as 16 - NcEcrack 0 - NC 100 - Grind 0 - NC 121 - CoilbrSc 0 - NC 0 - NC 0 - NC	2987 SURENES 0.514124 0.418204 0.71248 0.343844 0.587515 0.5855597 0.385403	Training 73 - Scale 73 - Scale 100 - Grir 100 - Grir 125 - OPi 125 - OPi 125 - Pi 126 - Pi 126 - Pi 126 - Pi		
202 Cons Cons Cons Cons Cons Cons Cons Cons	Abrasion istency : ist · Multi Du Class 202 · Abrasion 202 · Abrasion	efects: 115/115/1 Class.as 16 · NcEcrack 0 · NC 100 · Grind 0 · NC 121 · CoilbrSc 0 · NC 0 · NC 0 · NC 0 · NC 0 · NC	2987 SURENES 0.514124 0.418204 0.71248 0.343844 0.587515 0.585537 0.385403 0.395797 0.529375	Training ▲ 35 FIRSTL ▲ 73 · Scale 100 · Grir 100 · Grir 100 · Grir 120 · Grir 125 · OP 126 · PIR 128 · PIR		
202 Cons Cons efect tatus aining aining aining aining aining aining aining aining aining aining aining aining	Abrasion istency : ist - Multi Du Class 202 - Abrasion 202 - Abrasion	efects: 115/115/1 Class.as 16-NoEcrack 0-NC 100-Gind 0-NC 0-NC 0-NC 0-NC 0-NC 0-NC 0-NC 0-NC 0-NC 0-NC 0-NC 0-NC	2987 0.514124 0.418204 0.71248 0.343844 0.587515 0.585597 0.385597 0.385597 0.395797 0.395797 0.529975 0.633012	Training A 73 - Scale 100 - Giri 100 - Giri 100 - Giri 121 - Coli 125 - PIR 126 - PIR 126 - PIR 125 - PIR 126 - PIR 125 - PIR 125 - PIR 125 - PIR 126 - PIR 127 - PSF 170 - PsF 170 - PsF		
202 Cons Cons effect atus sining sining sining sining sining sining sining sining sining sining sining	Abrasion istency : ist - Multi De Class 202 - Abrasion 202 - Abrasion	etects: 115/115/1 Class.as 16: NoEcrack. 0: NC 100: Gind 0: NC 0: NC	2987 SURENES 0.514124 0.418204 0.71248 0.343844 0.587515 0.585597 0.385403 0.395797 0.395797 0.529975 0.533012 0.549546	Training 73 - Scale 100 - Giri 100 - Giri 100 - Giri 125 - OPi 125 - OPi 128 - PiR 129 - Pis [170 - Pis [
202 Cons Cons cons cons cons cons cons cons cons c	Abrasion istency : ist -Multi De Class 202 - Abrasion 202 - Abrasion	efects: 115/115/1 Class.as 16 - NoEcrack 0 - NC 100 - Grind 0 - NC 0 - NC	2987 5 URENES 0.514124 0.418204 0.71248 0.343844 0.587515 0.585597 0.385403 0.395797 0.529375 0.533012 0.549546 0.340287	Training A 35 FIRSTL ▲ 73 · 5 cak 100 · Giri 100 · Giri 125 · OPi 125 · OPi 126 · PIR 128 · PIR 127 · Poil 128 · PIR 128 · PIR 129 · PIC 120 · PIC 127 · Poil 128 · PIR 129 · PIC 120 · PIC		
202 Cons 0 efect (tatus sining si sining sining sining sining sining sining sining si	Abrasion istency : ist - Multi Du Class 202 - Abrasion 202 - Abrasion	efects: 115/115/1 Class.as 10 - NC 0 - NC 155 - Weld L 16 - NoEcrack 0 - NC 0 - NC	2987 SURENES 0.514124 0.418204 0.71248 0.343844 0.587515 0.585597 0.385403 0.385405 0.33012 0.539012 0.539012 0.539012 0.539012 0.539012 0.539012 0.539012 0.539012 0.539012 0.539012 0.539012 0.539012 0.539012 0.539012 0.539012 0.539012 0.539012 0.549546 0.539012 0.539012 0.549546 0.539012 0.549546 0.539547 0.549547 0.559547 0.559577 0.559577 0.559577 0.559577 0.559577 0.559577 0.559577 0.559577 0.559577 0.559577 0.559577 0.559577 0.5595777 0.5595777 0.5595777 0.5595777 0.5595777 0.5595777 0.5595777 0.5595777 0.55957777 0.55957777 0.55957777777777777777777777777777777777	Training A S FIRSTL A 73 - Scale 100 - Grir 100 - Grir 100 - Grir 121 - Cod 125 - OPi 126 - PiR 126 - PiR 126 - PiR 126 - PiR 125 - We 157 - Psi 170 - Psi		
202 Cons 0 efect tatus aining ain ain	Abrasion istency : ist - Multi De Class 202 - Abrasion 202 - Abrasion	elects: 115/115/1 Class.as 16 - NC Ecrack 0 - NC 100 - Gind 0 - NC 0 - NC	2987 SURENES 0.514124 0.418204 0.71248 0.343844 0.585537 0.385403 0.3957515 0.3957515 0.395795 0.539556 0.340287 0.24823975 0.484453773 0.4845773	Training 73 - Scale 73 - Scale 100 - Giri 100 - Giri 100 - Giri 121 - Coll 125 - OPI 128 - PIR 126 - PIR 126 - PIR 126 - PIR 126 - PIR 126 - PIR 127 - Paf 170 - Paf 170 - Paf 170 - Paf	NEW	
202 Cons 0 efect tatus aining ain aining ain aining	Abrasion istency : ist - Multi De Class 202 - Abrasion 202 - Abrasion	efects: 115/115/1 Class.as 16 - NoEcrack 0 - NC 100 - Grind 0 - NC 0 - NC 0 - NC 0 - NC 0 - NC 155 - Weld L 16 - NoEcrack 0 - NC 0 - NC	2987 SUPERNES 0.514124 0.418204 0.71248 0.343844 0.867515 0.385403 0.385737 0.385403 0.3855403 0.3855403 0.3855403 0.3629975 0.633012 0.5495545 0.340287 0.440708 0.449708	Training ▲ 35 FIRSTL ▲ 73 - Scale 100 - Giri 100 - Giri 100 - Giri 125 - OPi 125 - OPi 126 - PiR 127 - PaF 170 - PaF	NEW	
202 Cons cons effect tatus aining ain aining ain aining ai	Abrasion istency : ist · Multi D. Class 202 · Abrasion 202 · Abrasion	etects: 115/115/1 Class.as 16: NoEcrack. 0: NC 100: Gind 0: NC 0:	2987 SUPERALS 0.514124 0.418204 0.418204 0.418204 0.418204 0.343844 0.587515 0.585597 0.385403 0.385405 0.330797 0.539075 0.549465 0.449773 0.449775 0.449775 0.449775 0.449775 0.449775 0.449775 0.449775 0.449775 0.449775 0.449775	Training A 73 - Scak 100 - Giri 100 - Giri 100 - Giri 125 - OPi 125 - OPi 128 - PiR 129 - Pis 170 - Psf 170		
202 Cons 0 efect tatus aining	Abrasion istency : ist - Multi De Class 202 - Abrasion 202 - Abrasion	efects: 115/115/1 Class.as 16 - NoEcrack 0 - NC 100 - Grind 0 - NC 0 - NC 0 - NC 0 - NC 0 - NC 155 - Weld L 16 - NoEcrack 0 - NC 0 - NC	2987 SUPERNES 0.514124 0.418204 0.71248 0.343844 0.867515 0.385403 0.385737 0.385403 0.3855403 0.3855403 0.3855403 0.352975 0.633012 0.529975 0.633012 0.5495467 0.340287 0.440708 0.440708	Training ▲ 35 FIRSTL ▲ 73 - Scale 100 - Giri 100 - Giri 100 - Giri 125 - OPi 125 - OPi 126 - PiR 127 - PaF 170 - PaF		

Figure 8. Abrasion